Agency: panelbase.com

Universe: Adults resident in the UK (excl North East)

Methodology: Online panel

Sample size: 1000


Fieldwork dates: 29 August to 1st September 2013

Weighting: All the results were weighted by age and gender to be representative of the population nationally.



Would you back military intervention in Syria? UK (Weighted to Nat Rep)

		Total			Ger	nder		
				Female	2		Male	-
			Counts	Percentage down	Percentage across	Counts	Percentage P down	<i>`</i> e
Total		1000 100.0%	500	100.0%	50.0%	500	100.0%	
Would you back	Base: All respondents	1000 100.0%	500	50.0%		500	50.0%	
military	Yes	161 16.1%	48	9.6%	29.9%	113	22.6%	
intervention in	No	604 60.4%	320	64.0%	53.0%	284	56.7%	
Syria?	Not sure	235 23.5%	132	26.3%	56.0%	103	20.7%	





Would you back military intervention in Syria? UK (Weighted to Nat Rep)

		Total									A	ge								
				18-24			25-34			35-44			45-54			55-64			65+	
			Counts	Percentage down	Percentage across															
Total		1000 100.0%	150	100.0%	15.0%	160	100.0%	16.0%	180	100.0%	18.0%	160	100.0%	16.0%	150	100.0%	15.0%	200	100.0%	20.0%
Would you back	Base: All respondents	1000 100.0%	150	15.0%		160	16.0%		180	18.0%		160	16.0%		150	15.0%		200	20.0%	
military	Yes	161 16.1%	40	26.8%	25.0%	32	19.7%	19.6%	27	15.2%	17.0%	24	15.2%	15.1%	12	7.8%	7.3%	26	12.9%	16.1%
intervention in	No	604 60.4%	62	41.1%	10.2%	72	45.1%	11.9%	102	56.5%	16.8%	102	63.6%	16.9%	115	76.4%	19.0%	152	75.9%	25.1%
Syria?	Not sure	235 23.5%	48	32.1%	20.5%	56	35.2%	24.0%	51	28.3%	21.6%	34	21.2%	14.4%	24	15.8%	10.1%	22	11.1%	9.5%



Agency: panelbase.com

Universe: Adults resident in the UK (excl North East)

Methodology: Online panel

Sample size: 1000


Fieldwork dates: 29 August to 1st September 2013

Weighting: All the results were weighted by age and gender to be representative of the population nationally.



Did you support military intervention in Iraq and/or Afghanistan? UK (Weighted to Nat Rep)

		Тс	otal			Ger	nder	
					Female	9		Male
				Counts	Percentage down	Percentage down	Counts	Percentage P down
Total		1000	100.0%	500	100.0%	100.0%	500	100.0%
Did you support	Base: All respondents	1000	100.0%	500	100.0%		500	100.0%
military intervention	Yes	230	23.0%	56	11.2%	11.2%	174	34.8%
in Iraq and/or	No	575	57.5%	307	61.4%	61.4%	268	53.6%
Afghanistan?	Not sure	194	19.4%	137	27.3%	27.3%	58	11.5%





Did you support military intervention in Iraq and/or Afghanistan? UK (Weighted to Nat Rep)

		Total									A	ge								
				18-24			25-34			35-44			45-54			55-64			65+	
			Counts	Percentage down	Percentage down															
Total		1000 100.0%	150	100.0%	100.0%	160	100.0%	100.0%	180	100.0%	100.0%	160	100.0%	100.0%	150	100.0%	100.0%	200	100.0%	100.0%
Did you support	Base: All respondents	1000 100.0%	150	100.0%		160	100.0%		180	100.0%		160	100.0%		150	100.0%		200	100.0%	
military intervention	Yes	230 23.0%	45	30.2%	30.2%	37	23.3%	23.3%	39	21.5%	21.5%	33	20.7%	20.7%	27	18.3%	18.3%	48	24.2%	24.2%
	No	575 57.5%	62	41.6%	41.6%	87	54.3%	54.3%	105	58.4%	58.4%	98	61.1%	61.1%	101	67.3%	67.3%	122	61.1%	61.1%
Afghanistan?	Not sure	194 19.4%	42	28.1%	28.1%	36	22.4%	22.4%	36	20.0%	20.0%	29	18.2%	18.2%	22	14.4%	14.4%	29	14.7%	14.7%



Agency: panelbase.com

Universe: Adults resident in the UK (excl North East)

Methodology: Online panel

Sample size: 1000

Fieldwork dates: 29 August to 1st September 2013

Weighting: All the results were weighted by age and gender to be representative of the population nationally.



UK (weighted to Nat Rep)								
		Total			Ger	nder		
						1	N4.1	
				Female	9		Male	
				-	-			_
			Counts	Percentage down	Percentage across	Counts	Percentage down	Percentage across
Total		1000 100.0%	500	100.0%	50.0%	500	100.0%	50.0%
If you supported military	Base: All respondents	1000 100.0%	500	50.0%		500	50.0%	
intervention in Iraq and/or Afghanistan, do you still think	Yes	164 16.4%	44	8.7%	26.6%	120	24.1%	73.4%
it was the right thing to do?	No	579 57.9%	299	59.7%	51.5%	281	56.1%	48.5%
J	Not sure	257 25.7%	158	31.6%	61.4%	99	19.8%	38.6%

If you supported military intervention in Iraq and/or Afghanistan, do you still think it was the right thing to do?



If you supported military intervention in Iraq and/or Afghanistan, do you UK (weighted to Nat Rep)

		Total									Ag	je								
				18-24			25-34			35-44			45-54			55-64			65+	
			Counts	Percentage down	Percentage across	Counts	Percentage down	Percentage across	Counts	Percentage down	Percentage across	Counts P	ercentage down	Percentage across	Counts	Percentage down	Percentage across	Counts	Percentage down	Percentage across
	Base: All respondents	1000 100.0% 1000 100.0%				<u>160</u> 160			<u>180</u> 180		18.0%		<u>100.0%</u> 16.0%		<u>150</u> 150	<u>100.0%</u> 15.0%		<u>200</u> 200	<u>100.0%</u> 20.0%	20.0%
intervention in Iraq and/or Afghanistan, do you still think	Yes	164 16.4%	29	19.1%	17.5%	29	18.4%	18.0%	30	16.5%	18.1%	29	17.9%	17.5%	22	14.5%	13.3%	26	12.8%	15.7%
it was the right thing to do?	No Not sure	579 57.9% 257 25.7%							98 52				58.5% 23.6%						70.6% 16.6%	24.4% 12.9%



Agency: panelbase.com

Universe: Adults resident in the North East

Methodology: Online panel

Sample size: 250


Fieldwork dates: 29 August to 1st September 2013

Weighting: All the results were weighted by age and gender to be representative of the population nationally.



Would you back military intervention in Syria? North East (Weighted to Nat Rep)

		Total				Ger	nder		
					Female	9		Male	
				Counts	Percentage down	Percentage across	Counts	Percentage down	Per a
Total		250 100.	0%	125	100.0%	50.0%	125	100.0%	[
Would you back military	Base: All respondents Yes	250 100. 32 12.	<u>0%</u> 8%				125		_
intervention in	No		1%						
Syria?	Not sure	53 21.	1%	31	25.0%	59.1%	22	17.3%	2





Would you back military intervention in Syria? North East (Weighted to Nat Rep)

		Tot	al									Ag	je								
					18-24			25-34			35-44			45-54			55-64			65+	
			-	Counts [‡]	Percentage	Percentage	Counts	Percentage	Percentage	Counts P	ercentage	Percentage	Counts P	ercentage	Percentage	Counts I	Percentage	Percentage	Counts I	Percentage	Percentage
					down	across		down	across		down	across		down	across		down	across		down	across
Total		250 10	00.0%	38	100.0%	15.0%	40	100.0%	16.0%	45	100.0%	18.0%	40	100.0%	16.0%	37	100.0%	15.0%	50	100.0%	20.0%
Would you back	Base: All respondents	250 10	00.0%	38	15.0%		40	16.0%		45	18.0%		40	16.0%		37	15.0%		50	20.0%	
military	Yes	32 1	12.8%	0	0.0%	0%	4	10.8%	13.5%	10	21.1%	29.7%	7	17.7%	22.1%	5	14.5%	17.0%	6	11.4%	17.8%
intervention in	No	165 (66.1%	25	65.9%	15.0%	24	60.8%	14.7%	26	57.7%	15.7%	25	62.5%	15.1%	27	71.7%	16.3%	38	76.5%	23.2%
Syria?	Not sure	53 2	21.1%	13	34.1%	24.2%	11	28.4%	21.5%	10	21.1%	18.0%	8	19.8%	15.0%	5	13.7%	9.8%	6	12.1%	11.5%



Agency: panelbase.com

Universe: Adults resident in the North East

Methodology: Online panel

Sample size: 250

Fieldwork dates: 29 August to 1st September 2013

Weighting: All the results were weighted by age and gender to be representative of the population nationally.



Page 14 of 18

Did you support military intervention in Iraq and/or Afghanistan? North East (weighted to Nat Rep)

North Last (weighted to Nat	(tep)								
		۲ 	Fotal			Ger	nder		
					Female	9		Male	
				Counts	Percentage down	Percentage across	Counts	Percentage down	Per a
Total		250	100.0%	125	100.0%	50.0%	125	100.0%	
Did you support	Base: All respondents		100.0%				125		
military intervention	Yes	47							-
in Iraq and/or	No	157	62.9%	84	67.5%	53.6%	73	58.4%	4
Afghanistan?	Not sure	45	18.1%	27	21.8%	60.1%	18	14.5%	3

 Percentage	
 across	
 50.0%	
 71.7%	
46.4%	
 39.9%	



Did you support military intervention in Iraq and/or Afghanista North East (weighted to Nat Rep)

		Т	otal									A	ge								
					18-24			25-34			35-44			45-54			55-64			65+	
				Counts	Percentage down	Percentage across															
Total		250	100.0%	37	100.0%	15.0%	40	100.0%	16.0%	45	100.0%	18.0%	40	100.0%	16.0%	38	100.0%	15.0%	50	100.0%	20.0%
Did you support	Base: All respondents				15.0%		40			45			40			-	15.0%		50		
military intervention	Yes	47	18.9%	8	20.5%	16.3%	4	10.8%	9.1%	11	23.7%	22.5%	12	29.6%	25.0%	5	12.6%	10.0%	8	16.3%	17.2%
in Iraq and/or	No	157	62.9%	20	53.2%	12.7%	31	78.5%	20.0%	22	48.8%	14.0%	22	54.8%	13.9%	27	72.2%	17.2%	35	70.1%	22.3%
Afghanistan?	Not sure	45	18.1%	10	26.3%	21.7%	4	10.8%	9.5%	12	27.5%	27.3%	6	15.6%	13.8%	6	15.2%	12.6%	7	13.6%	15.0%



Agency: panelbase.com

Universe: Adults resident in the North East

Methodology: Online panel

Sample size: 250

Fieldwork dates: 29 August to 1st September 2013

Weighting: All the results were weighted by age and gender to be representative of the population nationally.



North East (Weighted to Nat I	kep)								
			「otal			Ger	nder		
					Female	5		Male	
				Counts	Percentage down	Percentage across	Counts	Percentage down	Perce aci
Total		250	100.0%	125	100.0%	50.0%	125	100.0%	50
If you supported military	Base: All respondents		100.0%				125		
intervention in Iraq and/or Afghanistan, do	Yes	37	14.9%	12	9.5%	32.0%	25	20.2%	68
you still think it was the	No	144	57.6%	71	57.1%	49.6%	73	58.1%	50
right thing to do?	Not sure	69	27.5%	42	33.4%	60.6%	27	21.7%	39

If you supported military intervention in Iraq and/or Afghanistan, do you still think it was the right thing to do? North East (Weighted to Nat Rep)

Percentage across
50.0%
68.0%
50.4%
39.4%



If you supported military intervention in Iraq and/or Afghanistar North East (Weighted to Nat Rep)

Total				Age																	
			-	18-24			25-34			35-44			45-54			55-64			65+		
			-	Counts	Percentage down	Percentage across															
Total		250	100.0%	37	100.0%	15.0%	40	100.0%	16.0%	45	100.0%	18.0%	40	100.0%	16.0%	38	100.0%	15.0%	50	100.0%	20.0%
intervention in Irag	Base: All respondents Yes	250 37	100.0% 14.9%	37 7	15.0% 19.1%	19.2%	40 3	16.0% 7.5%		45 9	18.0% 19.3%	23.3%	40 7	16.0% 17.7%	19.0%	38 4	15.0% 11.7%		50 7	20.0% 13.9%	18.6%
	No Not sure	144 69	57.6% 27.5%	13 18	34.3% 46.7%	8.9% 25.4%	26 11		18.1% 15.8%	26 10	58.5% 22.2%	18.3% 14.5%			14.2% 18.1%		69.2% 19.2%			64.6% 21.6%	22.4% 15.7%

